## **Practice Exam 3**

Partial – additional problems are posted tomorrow

- 1. State the definition or meaning of the following terms:
  - a) What is the definition of the inverse function to a given function f(x)? If f is differentiable, what is the relation between the derivative of the inverse function and the derivative of the function?
  - b) What is the definition of ln(x),  $sin^{-1}(x)$ ,  $cos^{-1}(x)$ , and  $tan^{-1}(x)$ . What is their derivative?
  - c) What is l'Hopital's Rule and why is it so useful?
  - d) What is "logarithmic differentiation" and when is it helpful?
  - e) What is "exponential growth" and "exponential decay"?
- 2. Find the derivatives of the following functions. You might use logarithmic differentiation if that simplifies your task:

$$f(x) = 2e^{5x^{2}} + 7\ln(x^{2} + 3) + 7x$$

$$f'(x) = \ln\left(\frac{\sqrt{x-1}}{(x-1)^{2}}\right) = \frac{1}{2} \ln(x-1) - 2\ln(x-1)$$

$$f'(x) = \frac{1}{(x-1)^{2}} = \frac{2}{2} \ln(x-1) - 2\ln(x-1)$$

$$f'(x) = (x-1)^{2} \sin^{-1}(x^{2})$$

$$f'(x) = \sin^{-1}(1-x) + \cos^{-1}(1-x)$$

$$f'(x) = \sin^{-1}(1-x) + \cos^{-1}(1-x)$$

$$f'(x) = \frac{1}{\sqrt{1-(1-x)}} \cdot |f| - \frac{1}{\sqrt{1-(1-x)}} \cdot |f|$$

$$f'(x) = \frac{\tan^{-1}(x)}{x \ln(3x)}$$

$$f'(x) = \frac{\cos^{-1}(4x)}{x \ln(3x)} \cdot x \ln(3x) - \cos^{-1}(4x) \ln(3x) + x \frac{3}{2} = 3$$

$$(x \ln(x))^{\frac{1}{2}} \cdot x \ln(x)^{\frac{1}{2}}$$

$$f(x) = x^{2} \sin^{-1}(3x)$$

$$Q' = \frac{1}{2} \times \int_{0}^{1} \int_{$$

$$g = f(x) = \frac{(x-1)^{2}}{(x+1)^{3}}(x+2)^{4}$$

$$\ln(y) = 2 \ln(x-1) + 4 \ln(x-1) - 3 \ln(x+1)$$

$$y = \left(\frac{2}{x-1} + \frac{4}{x-1} - \frac{3}{x+1}\right) y$$

$$y = g(x) = \frac{\sqrt{x^{2}-1}}{x^{5}(x-4)^{4}} \quad \ln(y) = \frac{1}{2} \ln(x^{2}-1) - \frac{1}{2} \ln(x^{2}-1) - \frac{4}{2} \ln(x^{2$$

3. Simplify the following expressions

$$ln(\frac{x^3y}{z^4}) = \lim_{x \to \infty} |x| + \lim_{x \to \infty}$$

$$\tan(\sin^{-1}(x))$$

$$\times \sin^{-1}(x) = \sin(\theta) =$$

$$\sin(\cos^{-1}(x))$$

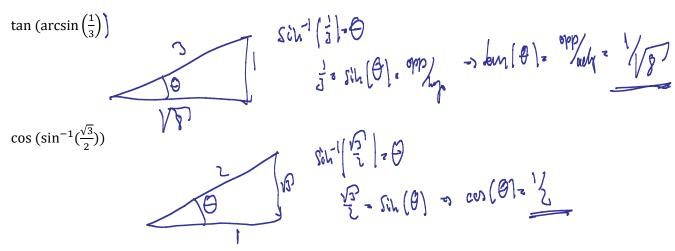
$$\sin(\cos^{-1}(x))$$

$$\Rightarrow \sin(\theta) = \sin(\theta)$$

$$\Rightarrow \sin($$

$$\sin^{-1}(\frac{1}{2}) = 4$$

$$\Rightarrow \frac{1}{2} \text{ sih}(\gamma) \qquad \forall \gamma = \frac{1}{6}$$



The half-life or radium-226 is 1590 years. A sample of radium-226 has a mass of 100 mg. Find a formula about how much of the substance remains after t years. Find the mass after 1000 years. Also, find out how long it takes until the original mass of 100mg is reduced to 80 mg.

Use the fact that the world population was 2560 million in 1950 and 3040 million in 1960. Assuming

Find the following limits. You might want to use l'Hospital's rule (but not all limits require that and for some it might not be appropriate)

$$\lim_{x\to\infty} \arctan(x) = \frac{1}{2} \left( \text{how qraph} \right)$$

$$\lim_{x\to\infty} e^{-x^2} = 0$$
 (from quap 4)

$$\lim_{x\to 3} \frac{x^2-9}{x+3} = \frac{0}{6} = 0$$

$$\lim_{x\to 1} \frac{\ln(x)}{x-1} = 0$$

$$\lim_{x\to 3} \frac{x^2-9}{x-3} \cdot 0$$

$$\lim_{x\to\infty}\frac{x^2}{e^x}=\frac{\infty}{2}$$

$$\lim_{x\to 0} \frac{\tan(x)-x}{x^3} = 0$$

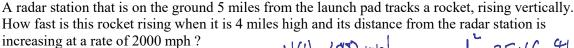
$$\lim_{x\to 0} \frac{\tan(x)-x}{\sin(x)} = 0$$

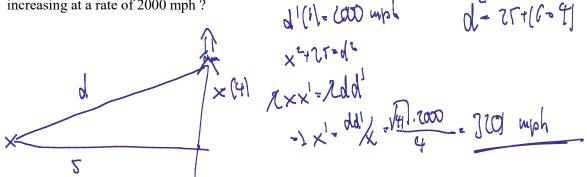
$$\lim_{x\to 0} \frac{\cos(x^2)-1}{5x^4} = 0$$

$$\lim_{x\to 0}\frac{\cos(x^2)-1}{5x^4} \ni 0 \quad \text{white} \quad \frac{1}{5}$$

$$\lim_{x\to\pi}\frac{1+\cos(x)}{\sin(x)}\geq \frac{0}{6}\cdot\lim_{x\to\infty}\frac{-\sin(x)}{\cos(x)}$$

Gas is escaping from a spherical balloon at a rate of 
$$10 \text{ ft}^3/\text{hr}$$
. At what rate is the radius changing when the volume is  $400 \text{ ft}^3$ .





7. Verify the linear approximation 
$$\sqrt[3]{1-x} \approx 1 - \frac{1}{3}x$$
 near  $c = 0$ .

$$f(x) = \sqrt[3]{1-x}$$

$$f'(x) = \sqrt[3]{1-x}$$

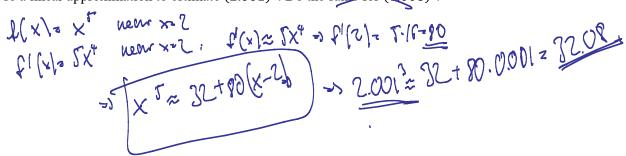
Find the linear approximation of  $\frac{1}{(1+2x)^4} \approx 1 - 8x$  near c = 0. Use Wolfram Alpha to graph both

functions together to see if the approximation is indeed close.

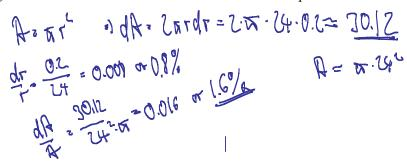
$$f(x) = \begin{cases} f(x) & \text{for all } f(x) \\ f(x) & \text{for all } f(x) \end{cases}$$

Find the linearization of  $f(x) = \frac{1}{\sqrt{2+x}}$  near c = 0. Do the same for  $f(x) = x^4 + 3x^2$  near c = -1.

Use a linear approximation to estimate  $(2.001)^5$ . Do the same for  $(8.006)^{\frac{2}{3}}$ .



8. The radius of a disk is given as 24 cm with a max. error of 0.2 cm. Use differentials to find the max. error of calculating the area of the disk as well as the relative error in percent.



The edge of a cube was found to be 30 cm with a possible error of 0.1 cm. Use differentials to estimate the maximum possible error and the relative error in computing (a) the volume of the cube and (b) the surface area of the cube.

No was tim

9. Graph the following functions, complete with domain, relative max/min, inflection points, asymptotes, etc. – the works

$$f(x) = e^{-x^2}$$

C(x)=  $e^{-x^2}$  O herita as.


Oim  $e^{-x^2}$ 

$$f(x) = \frac{\tan^{-1}(x)}{1+x^2} \qquad \qquad \text{No fill}$$

10. Find the inverse function for the following functions:

Find the inverse function for the following functions:
$$f(x) = \frac{2x-1}{1-x} \quad \forall x \in \frac{2x-1}{1-x} \quad \forall y \in \frac{2x-1}{$$

11. Which of the following functions have an *inverse* function? For those who do, sketch the inverse. Note that the blue line indicates the main diagonal, for reference.



EXTRA: Prove that  $\sin^{-1}(x) + \cos^{-1}(x) = \frac{\pi}{2}$  for all x. Hint: Find the derivative and interpret your f (0)=0+ = 5 = = 5

Prove that the derivative of the inverse sin function is  $\frac{1}{\sqrt{1-x^2}}$  | Level 14 |